
# HAYS CALDWELL PUBLIC UTILITY AGENCY

# WATER SHARING MOU & GENERAL UPDATE

GRAHAM MOORE, PE EXECUTIVE DIRECTOR JULY 19, 2016

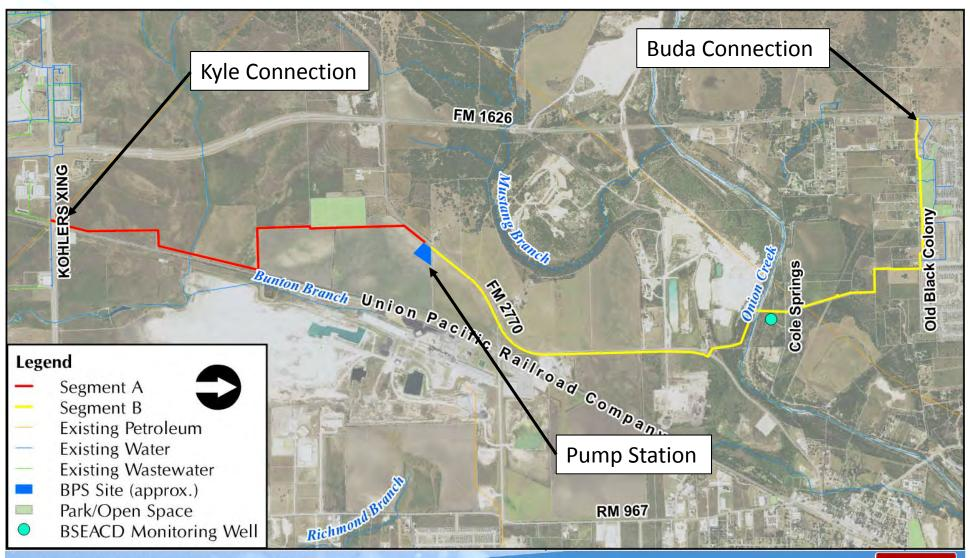


## **AGENDA**

- Brief update on HCPUA projects / initiatives:
  - Phase 1A Infrastructure
  - Plum Creek Conservation District Permitting
  - Conversion to a Regional Water Authority
  - Comparative Costs for HCPUA Project
- Water Sharing Memorandum of Understanding



## PHASE 1A INFRASTRUCTURE



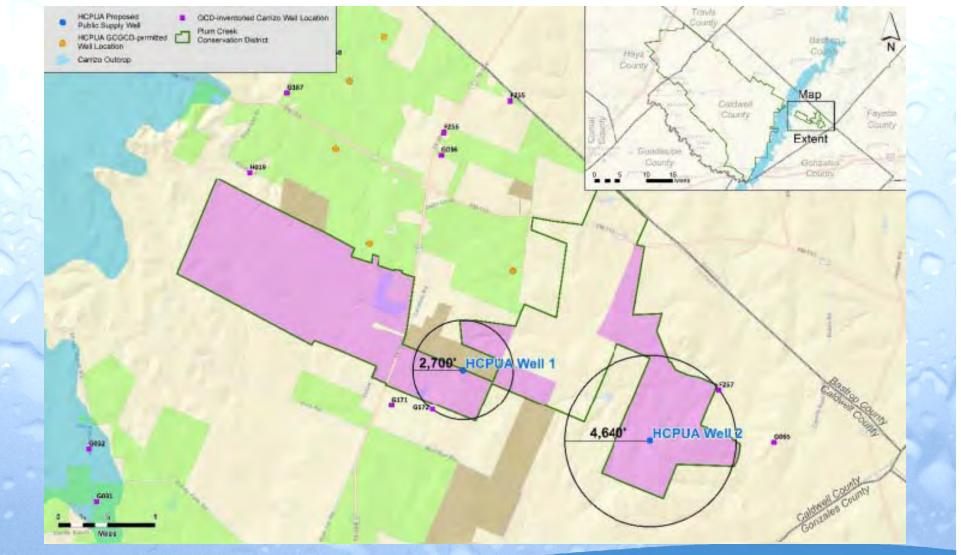


## PHASE 1A INFRASTRUCTURE

- Pipeline in final design ~ 75% complete.
- Pump Station preliminary design completed.
- Easement acquisition is underway.
- Environmental documentation submitted to TWDB.
- Pipeline and pump station scheduled to be operational at the end of 2017.



# PLUM CREEK CD PERMITTING





## PLUM CREEK CD PERMITTING

- Applied for 4,700 acre-feet per year of Carrizo.
   Combined with Gonzales permit would yield total
   Phase 1 goal of 15,000 acre-feet.
- Initial hearing held June 21<sup>st</sup> no parties are contesting the permit.
- Currently conferring with the District on permit terms.
- Anticipate a final hearing / decision on the permit at the August 16<sup>th</sup> District meeting.



# CONVERSION TO A REGIONAL WATER AUTHORITY

- Agency intends to file legislation to convert from a public utility agency to a regional water authority.
- Conversion will allow for more efficient development and delivery of water to our Sponsors.
- Sponsors will remain the same intent is to also keep the same Board representation/allocation.
- Conducting a public contest to name the authority,
   visit: www.namethehcpua.org to enter.



## COMPARATIVE COST ANALYSIS

 HCPUA project received highest score for project prioritization within the 2016 Region L Plan.

Supplier	Source	Project Yield (acre-feet per year)	Cost per AF
HCPUA	Carrizo	35,690	\$1,664
TWA/GBRA	Carrizo	15,000	\$2,440 <sup>2</sup>
GBRA Mid-Basin	Surface Water w/ Aquifer Storage and Recovery	50,000 <sup>3</sup>	\$1,637 <sup>2</sup>
SAWS – Vista Ridge	Simsboro	50,000 <sup>4</sup>	\$1,976 <sup>2</sup>

#### Notes:

- 1. Information compiled from the Region L Water Plan with cost estimates prepared on a uniform basis by HDR.
- 2. Does not include infrastructure to deliver water to Kyle.
- 3. None of the water supply is currently permitted.
- 4. Supply is only available for 20 years, ultimately full yield will be used by SAWS.



# WATER SHARING – BRIEF HISTORY

- Originally water to be shared outside of the HCPUA
- 2012: Sponsors requested HCPUA develop a plan
- April 2014: Water Sharing Plan approved by HCPUA
  - Basic framework for sharing
  - Individual contracts matching willing seller(s) with buyer(s)
  - o "Cost recovery basis" to be determined later



# WATER SHARING – BRIEF HISTORY

- February August 2015: GBRA Water Sharing Agreement finalized
  - San Marcos committed 0.5 MGD of raw water and capacity in raw water and treatment plant systems
  - Kyle committed 0.5 MGD of raw water and capacity in raw water and treatment plant systems <u>plus</u> 1.0 MGD in GBRA I-35 pipeline
- Phase 1A infrastructure provides another path for shared water to get to Buda.



## WATER SHARING DETAILS

- Assures Sponsors of water prior to Carrizo project.
- Delays implementation of Carrizo project by 5 years
  - Interest and royalty savings of \$13.7 million annually (everyone benefits)
- Allows Sponsors with "excess" water to achieve some revenue from otherwise unused supplies.
- Intent is for shared water to be used within Sponsors service area and <u>not</u> for profiteering.
- HDR hired in August 2015 to develop the cost recovery basis.



## 2016 WATER SHARING RATES

### Take or Pay Charges

- Kyle = \$260,028
- San Marcos = \$158,810
- Total = \$418,838

Take or Pay charges would be updated annually based on the actual debt service owed and the Surface Water Reservation Fee charged by GBRA.

### **Volume Rates**

- Kyle = \$1.56/1,000 gallons
- San Marcos =\$1.34/1,000 gallons
- Kyle Wheeling = \$0.30/1,000 gallons

Volume and Wheeling charges would be updated annually based on the Consumer Price Index (CPI), with a maximum annual increase of 2.0%.



## WATER SHARING MOU

- Details cost basis for shared water and billing.
- Maximum amount of water delivered on any one day is 1,000,000 gallons.
- Title to all water changes at water meter delivery points (i.e. Kyle-HCPUA, HCPUA-Buda) & owner of water is responsible for water quality.
- Agreement specifically allows Buda to count the shared water as part of its firm water supply under requirements for 30 TAC §290.45(f).
- HCPUA approved agreement on June 22, 2016.
   Approved by Buda Council on July 5, 2016.



# QUESTIONS

www.hcpua.org

Graham Moore, P.E. Executive Director (512) 294-3214 gmoore@hcpua.org

